REGIONAL PATTERN OF HIV CASES IN PAKISTAN

Muhammad Imran¹, Jamal Abdul Nasir², Sana Riaz³

^{1,3} Department of Statistics, The Islamia University of Bahawalpur, Bahawalpur - Pakistan.

² Director Campus Rahim Yar Khan & Department of Statistics, The Islamia University of Bahawalpur - Pakistan. Address for Correspondence: Jamal Abdul Nasir Director Campus Rahim Yar Khan & Department of Statistics, The Islamia University of Bahawalpur - Pakistan. Email: njamal76@hotmail.com Date Received: January 29, 2017 Date Revised: January 11, 2018 Date Accepted: January 18, 2018

ABSTRACT

Objective: To forecast the HIV cases by location and geographical area of residence in Pakistan.

Methodology: The record of monthly number of HIV cases from 18 HIV treatment centres for the period of January 2013 to July 2014 taken from Pakistan Bureau of Statistics (PBS). Descriptive frame work along with time series smoothing models (single parameter exponential smoothing, double parameter exponential smoothing, Holt's and Winter's multiplicative model) were applied.

Results: On the average Punjab (3234 ± 556) and Sindh (2606 ± 345) had higher monthly HIV cases, while the HIV cases in Islamabad were more consistent due to least coefficient of variation (7%). Among the competing time series models Winter's (overall, Islamabad, Punjab, Sindh, Balochistan) and Holt's (Khyber Pakhtunkhwa) models were found to be superior in forecasting the HIV cases due to least forecasting error. The increasing trend in HIV cases is expected for all over Pakistan (2.2%), Islamabad (1.3%), Punjab (3.4%), Sindh (1.9%), Balochistan (4%) and Khyber Pakhtunkhwa (1.3%).

Conclusion: Increasing trend is expected for HIV cases in Pakistan.

Key Words: Forecast, HIV cases, Pakistan, Time series models

This article may be cited as: Imran M, Nasi JA, Riaz S. Regional pattern of HIV cases in Pakistan. J Postgrad Med Inst 2018; 32(1): 9-13.

INTRODUCTION

Globally 35 million people were living with HIV in 2013 whereas around 78 million people have been infected since the start of the epidemic and 39 million people have died of AIDS-related illness¹. In 2013 the new HIV infection has been dropped down by 38% since 2001 whereas mortality due to AIDS have been fallen to 35% in 2013 as compared to 2005¹. Higher proportion of people living with HIV lived in Sub-Saharan Africa (24.7 million) followed by Asia and the pacific (4.8 million); Western and Central Europe and North America (2.3 million); Latin America (1.6 million); Eastern Europe and Central Asia (1.1 million); and Middle East and North Africa (230000)¹.

HIV/AIDS is a social disease and a major health concern which remains incurable. Ignorance and unsafe reproductive health behaviour are the important causes of HIV transmission and social scientists believed that the HIV/AIDS can only be prevented by social vaccine which involves spreading education on how to protect oneself, 100% condom uses, and changing sexual behaviour². HIV prevalence is usually higher among the people who inject drugs in Asian countries. Needle sharing continues at high levels through out the world³. Large population of injection drug users (IDUs) in the world live in Asia and the ratio of IDUs is higher in low and middle income counties⁴. Pakistan, the second most populous Muslim country (after Indonesia) in the world, where the society is still not accepting the HIV/AIDS and other sexually transmitted diseases (STDs) due to low literacy, poverty and social norms. Particularly in remote areas where these diseases are considered as a very shameful and people hide their diseases and not seeking any sort of treatment due to stigma and taboos related to these diseases.

According to USAID estimates of 2007, HIV cases increased from 51,000 to 96,000 and majority being male (72%)⁵. Pakistan moved up from low prevalence to concentrated epidemic category⁴. Most serious transmission modes of HIV are people who inject drugs, transgender, male and female sex workers with prevalence rate are of 27.2%, 5.2%, 1.6% and 0.6% respectively⁶. The surveillance round among twenty cities conducted in 2011 and the results suggested that an overall HIV prevalence was 7.2% and 3.1% among hijra sex workers and male sex workers respectively⁷.

Effective implementation of statistical models maximizes the likelihood of adopting optimum planning, preventive measures and intervention at right time towards the HIV/AIDS epidemic. As HIV/AIDS is a fatal disease so it is a significant concern to allocate resources, relevant vaccination, antiretroviral therapy and intervention in affected areas. The objective of present study was to determine the pattern of HIV cases in Pakistan that can be emerging for the development of effective polices to address these cost effective diseases with the purpose of optimizing future needs.

METHODOLGY

The record of monthly number of HIV cases of more than 18 HIV treatment centres from January 2013 to July 2014 for the present study was taken from Pakistan Bureau of Statistics (Statistics House), Islamabad, Pakistan. Time series smoothing models namely single parameter exponential smoothing, double parameter exponential smoothing, Holt's and Winter's multiplicative model were applied to forecast the HIV cases by location and geographical area of residence in Pakistan by using the statistical software Zaitun time series.

RESULTS

Descriptive statistics of monthly HIV cases from January 2013 to July 2014 in various provinces, and capital of Pakistan are shown in Table1. On the average, monthly HIV cases in Islamabad, Punjab, Sindh, Khyber Pakhtunkhwa (KP), Balochistan and overall are 1647, 3234, 2606, 1427, 170 and 9084 respectively. Punjab (3234) on average had higher HIV cases followed by Sindh (2606). HIV cases in Islamabad are more consistent (C.V= 7%) compared to other parts of Pakistan (Table 1). Accuracy measure was taken into account to achieve an efficient forecasting model of the monthly HIV cases for Pakistan and by region. The detail description of various smoothing models along with mean square error was illustrated in Table 2.

The established efficient forecasting models for HIV cases were Winter's (overall, Islamabad, Punjab, Sindh, Baluchistan) and Holt's (KP) due to least forecasting error. The time plots of actual and predicted were showed from Figure 1 through 6.

Under the best selected model the one period ahead forecast was made and expected percentage is calculated in Table 3. The selected models revealed that the increasing trend in HIV cases are expected for overall (2.2%), Islamabad (1.3%), Punjab (3.4%), Sindh (1.9%), Balochistan (4%) and KP (1.3%).

DISCUSSION

The findings of this study showed that on the average Punjab (3234 ± 556) and Sindh (2606 ± 345) had higher monthly HIV cases, while the HIV cases in Islamabad were more consistent due to least coefficient of variation(7%) compared to other parts of Pakistan. Among the competing time series models Winter's (overall, Islamabad, Punjab, Sindh, Balochistan) and Holt's (KP) models were found to be superior in forecasting the HIV cases due to least forecasting error. The selected models showed that the increasing trend in HIV cases is expected for overall in Pakistan (2.2%), Islamabad (1.3%), Punjab (3.4%), Sindh (1.9%), Balochistan (4%) and KP (1.3%).

Table 1. Descriptive statisties							
	Minimum	Maximum	Mean	Std. Deviation	C.V.		
Islamabad	1455	1851	1647	121	7%		
Punjab	2508	4288	3234	556	17%		
Sindh	2106	3208	2606	345	13%		
КР	1193	1656	1427	145	10%		
Balochistan	133	220	170	26	16%		
Total	7395	11223	9084	1188	13%		

Table 1: Descriptive statistics

Table 2: Detailed	l summary of [•]	forecasting error
-------------------	---------------------------	-------------------

Area of Residence	Mean square error				
	SES	Brown	Holt	Winter	
Overall	66182.83	6375.84	7798.27	5145.73*	
Islamabad	784.69	98.14	80.57	80.28*	
Punjab	14297.33	1863.01	2878.66	1173.35*	
Sindh	5637.15	752.35	745.79	640.16*	
Кр	2490.53	1122.39	1011.42*	1276.85	
Balochistan	40.08	10.20	10.48	8.44*	

*selected model due to lowest MSE

Region	Actual July 2014	Forecasted August 2014	% change
Pakistan	11223	11472	2.2
Islamabad	1851	1875	1.3
Punjab	4288	4432	3.4
Sindh	3208	3270	1.9
КР	1656	1678	1.3
Balochistan	220	229	4.0

Table 3: Actual, forecasted and expected percent change by region under selected models

Figure 1: A plot of actual and predicted, Overall

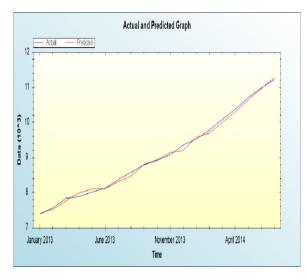
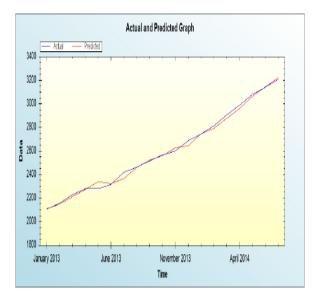


Figure 3: A plot of actual and predicted, Sindh



[[P]] VOL. 32 NO. 1

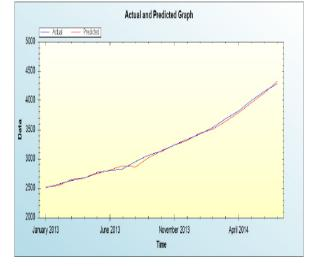
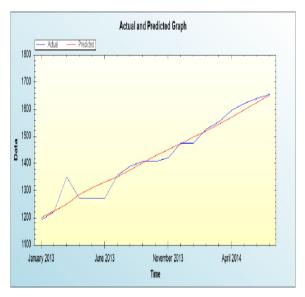


Figure 2: A plot of actual and predicted, Punjab





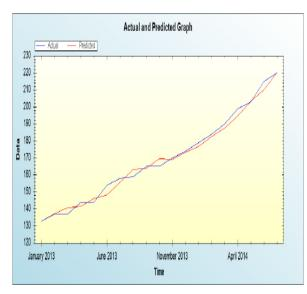


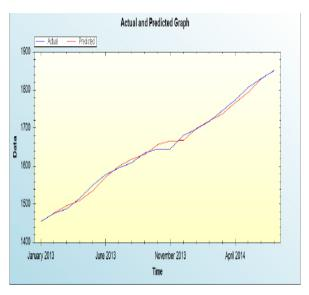
Figure 5: A plot of actual and predicted, Balochistan

Johnson et al⁸ used a model based analysis in South Africa to measure the effect of changes in condomn usage and antiretroviral treatment in relation to HIV incidence. Hontelez et al⁹ investigated the prospects for elimination of HIV in South Africa through expanded access to antiretroviral therapy using a micro-simulation model. Rao¹⁰ used mathematical modelling of AIDS epidemic in India. UNAIDS reference group on estimates, modelling and projections (2002) gives improved methods and assumptions for estimation of the HIV/AIDS epidemic and its impact^{11,12}. Alkema et al¹⁴ used a Bayesian modelling approach to project the HIV prevalence in Uganda¹³. Modelling has also been applied to highly active antiretroviral therapy.

Pakistan is marked as low prevalence and high risk country for HIV spread containing the several contributing factors to HIV/AIDS like poverty, inject drug users, unsafe injection practices, lack of blood transfusion screening and professional donors, lower literacy and awareness level, gender inequalities, low contraception use and facilities, commercial sex, sex education as a taboo & stigmatization and discrimination¹⁵. Lower literacy rate and lack of awareness regarding HIV/AIDS was a major determinant in a community based cross-sectional survey¹⁶ conducted in 2002 in a rural region of Sindh, to evaluate the awareness and opinions of youth about sexually transmitted infections and HIV/AIDS. Adolescents having education higher than or equivalent to secondary level, those who were capable to read the newspaper, possessed electricity in their homes and were allowed to meet their friends once in six months had significantly more HIV/AIDS awareness. Another study of 733 men and 355 women was conducted among educated adolescence in Lahore to evaluate

VOL. 32 NO. 1

Figure 6: A plot of actual and predicted, Islamabad



the knowledge, attitude and behaviour regarding AIDS among educated young people, only 189 males and 76 female knew the causes of AIDS¹⁷. Many researchers have explored the mutual significant transmission risk factors in the major cities of Pakistan that caused for HIV/AIDS transmission which are injection drug user (IDUs), sexual contacts and blood transfusion^{18,19}. A few researchers have explored the co-infection among the jail inmates. In a cross sectional prevalence survey, prevalence rate was 2.01% and among them 77.78% were co-infection²⁰.

CONCLUSION

The winter's and Holt's model established as best model to forecast the HIV cases in Pakistan. The selected model showed a rising trend for overall Pakistan and by region. These statistical figures about HIV will serve as a guide for the development of effective polices to address these diseases with the purpose of optimizing future needs as well as minimizing morbidity and mortality due to HIV/AIDS.

REFERENCES

- USAIDS fact sheet (2014) available at: http://www.unaids. org/en/resources/campaigns/2014/2014gapreport/ factsheet.
- Ubaidullah M: Social vaccine for HIV prevention: a study on truck drivers in South India. Soc Work Health Care 2005; 39:399-414.
- Sharma M, Oppenheimer E, Saidel T, Loo V, Garg R. A situation update on HIV epidemics among people who inject drugs and national responses in South-East Asia Region. Aids 2009; 23:1405-13.

- Bergenstrom AM, Abdul-Quader AS. Injection drug use, HIV and the current response in selected low-income and middle-income countries. Aids 2010; 24:S20-9.
- 5. WHO, UNAIDS and UNICEF. Epidemiological fact sheet on HIV and AIDS: Pakistan, 2008.
- 6. Country progress report Pakistan. Global AIDS Response Progress Report; 2012:1-91.
- Emmanuel F, Salim M, Akhtar N, Arshad S, Reza TE. Second-generation surveillance for HIV/AIDS in Pakistan: results from the 4th round of Integrated Behavior and Biological Survey 2011–2012. Sex Transm Infect 2013; 89:iii23-8.
- Johnson LF, Hallett TB, Rehle TM, Dorrington RE. The effect of changes in condom usage and antiretroviral treatment coverage on human immunodeficiency virus incidence in South Africa: a model-based analysis. J R Soc Interface 2012; 9:1544-54.
- Hontelez JA, Lurie MN, Bärnighausen T, Bakker R, Baltussen R, Tanser F et al. Elimination of HIV in South Africa through expanded access to antiretroviral therapy: a model comparison study. PLoS Med 2013; 10:e1001534.
- 10. Rao ASRS. Mathematical modelling of AIDS epidemic in India. Curr Sci 2003; 84:1192-7.
- Zaba B. Improved methods and assumptions for estimation of the HIV/AIDS epidemic and its impact: Recommendations of the UNAIDS Reference Group on Estimates, Modelling and Projections. AIDS 2002; 16:W1-14.
- UNAIDS Reference Group on Estimates Modelling and Projections. Improved methods and assumptions for estimation of the HIV/AIDS epidemic and its impact: Recommendations of the UNAIDS Reference Group on Estimates, Modelling and Projections. AIDS 2002; 16:W1-14.
- 13. Alkema L, Raftery AE, Clark SJ. Probabilistic projections

of HIV prevalence using Bayesian melding. Ann Appl Stat 2007; 1:229-48.

- Johnson L, Dorrington RE. Modelling the demographic impact of HIV/AIDS in South Africa and the likely impact of interventions. Demograph Res 2006; 14:541-74.
- 15. Lalani N. AIDS: still a hidden epidemic. Pak J Pub Health 2011; 1:36-41.
- Raheel H, White F, Kadir MM, Fatmi Z. Knowledge and beliefs of adolescents regarding sexually transmitted infections and HIV/AIDS in a rural district in Pakistan. J Pak Med Assoc 2007; 57:8-11.
- Raza MI, Afifi A, Choudhry AJ, Khan HI. Knowledge, attitude and behaviour towards AIDS among educated youth in Lahore, Pakistan. J Pak Med Assoc 1998; 48:179-81.
- Maan MA, Hussain F, Jamil M. Prevalence and risk factors of HIV in Faisalabad, Pakistan–A retrospective study. Pak J Med Sci 2014; 30:32-5.
- Tahir NB, Tahir-ud-Din Q, Noor I. Frequency of risk factors for transmission of HIV/AIDS. Gomal J Med Sci 2011; 9:208-11.
- Nafees M, Qasim A, Jafferi G, Anwar MS, Muazzam M. HIV Infection, HIV/HCV and HIV/HBV co-infections among Jail Inmates of Lahore. Pak J Med Sci 2011; 27:837-41.

CONTRIBUTORS

MI conceived the idea, planned the study and drafted the manuscript. JAN and SR helped acquisition of data, did statistical analysis, editing and final approval of manuscript. All au-thors contributed significantly to the submitted manuscript.